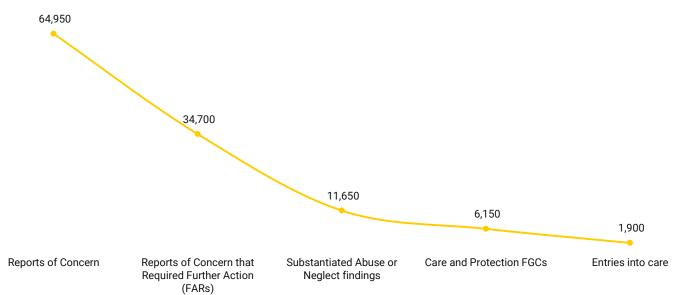
CHILDREN, FAMILIES AND THE STATE

Grant Bennett- Chief Social Worker, Oranga Tamariki



Oranga Tamariki interacts with many tamariki- only a small proportion enter care

Distinct Children at different stages of the Oranga Tamariki System | F2018



Tamariki enter care due to a number of factors





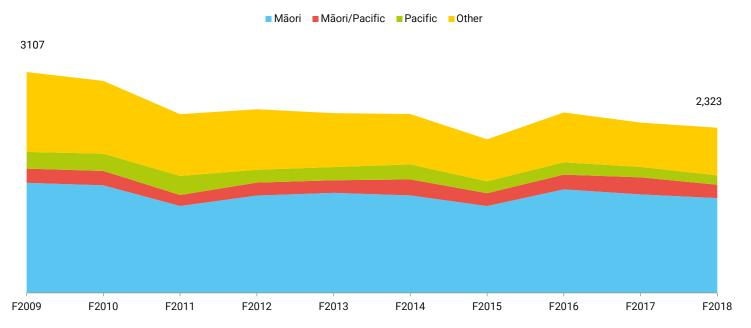






Rates of entry into care have decreased 25% over the last 10 years

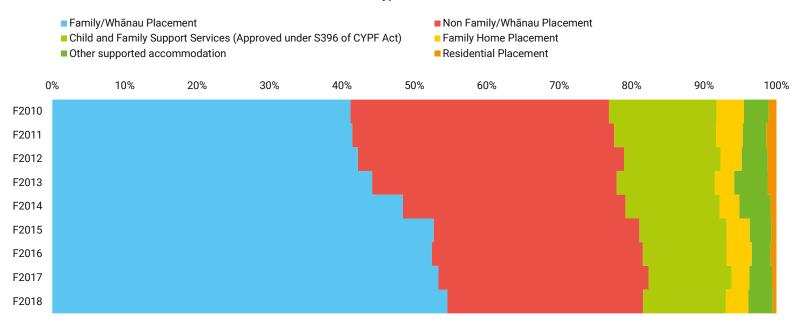






Whānau placements have increased 57% over the last 10 years

Placement type share over time







It will take a combined effort to shift the disparities that cause tamariki to come into care

